## Oasis 60 x 32 Simulated Tile Wall Bathtub With ActivLife 4-Bar (4-horizontal) Package (not for public accommodation)

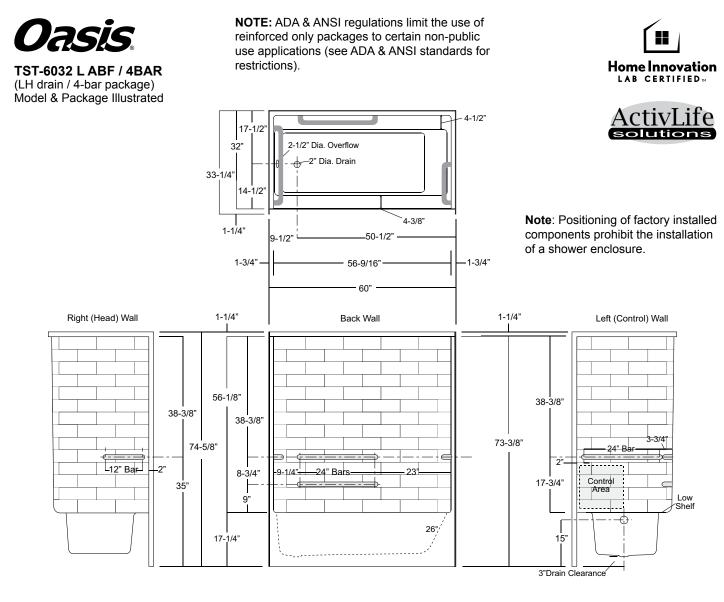


**Specification** – Oasis one-piece, 60 x 32-inch deep, FRP gelcoat flat wall bathtub model TST-6032 ABF with an 17.25-inch apron. ActivLife package includes 2-horizontal bars on back wall along with a single horizontal bar on head end wall and on the control wall.

## Standards Certification:

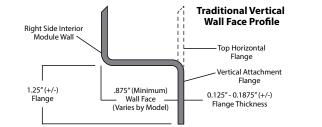
The bathtub listed is manufactured in compliance with ANSI Z124 Standards, and certified through an ongoing, independent quality assurance and testing program.


The factory-applied grab bar package is certified through an independent review program.



Dimensions shown are maximum. Due to the nature of the materials involved, actual unit dimensions can vary (tolerances: +0 / -1/8 inch). Oasis reserves the right to modify or discontinue product and/or associated equipment without prior written or verbal notification or obligation

Model ID	Package Code	Description (define configuration referencing drain end)
TST-6032 L ABF TST-6032 R ABF	/ 4BAR (left drain) / 4BAR (right drain)	60" x 32", end drain, flat wall tub-shower, with 17.25" apron, and ActivLife 1.50" dia. stainless steel 4-bar package (single horizontal bars on head end wall and control wall, and two horizontal bars on the back wall).
Powder Coated Bar Pa	ackages (1.25-inch dia.)	
TST-6032 L ABF TST-6032 R ABF	/ 4BAR WHT (left drain) / 4BAR WHT (right drain)	60" x 32", end drain, flat wall tub-shower, with 17.25" apron, and ActivLife 1.25" dia. white powder coated 4-bar package (single horizontal bars on head end wall and control wall, and two horizontal bars on the back wall).
TST-6032 L ABF TST-6032 R ABF	/ 4BAR SNK (left drain) / 4BAR SNK (right drain)	60" x 32", end drain, flat wall tub-shower, with 17.25" apron, and ActivLife 1.25" dia. nickel 4-bar package (single horizontal bars on head end wall and control wall, and two horizontal bars on the back wall).
	ADD / SHWR ROD-TS	Factory installed 1" dia. stainless steel shower curtain rod.
		Traditional Vertical





- Photo 1: Grab Bars: Factory-installed 1.50-inch diameter, concealed attachment, 18 gauge, #304 brushed stainless steel grab bars. Concealed attachment design provides tamper-resistance and minimizes debris collection areas at contact points, compared to common exposed flange bar designs, without compromising bar attachment integrity. (Reinforced areas include a structural core material encapsulated in FRP composite.)
- Photo 2: Grab Bars: Factory-installed 1.25-inch dia. powder coated (in finishes listed above), concealed attachment, 18 gauge, #304 stainless steel grab bars. Concealed attachment design provides tamper-resistance and minimizes debris collection areas at contact points, compared to common exposed flange bar designs, without compromising bar attachment integrity. (Reinforced areas include a structural core material encapsulated in FRP composite.)

Available Factory Installed Packages (model available without any component or reinforcement packages)

## Component Packages:

- 1 ANS17 package code:
- 2. ADA10 package code:
- 3. 5BAR package code:
- 4. 4BAR package code:
- 5. BP1-60 & BP2-60 package codes:
- 5-bar package with folding or removable RH or LH seat & shower rod, based on ANSI-2017 4-bar package with folding or removable RH or LH seat & shower rod, based on ADA-2010 5-bar package replicates ANS17 bar configuration (less seat & shower rod) 4-bar package replicates ADA10 bar configuration (less seat & shower rod)
- age codes: 2-wall, 2-bar or 3-bar packages

## Reinforced ONLY Packages:

- 6. FH package code: reinforcement for a single vertical & horizontal bars, based on HUD/FHA-Fair Housing
- 7. 3SM & 3SF package codes: expanded reinforcement packages, (with or without package components)