Oasis 60 x 30, Flat Wall Bathtub With ActivLife 3-Bar (2-horizontal, 1-vertical) Package



Specification – Oasis one-piece, 60 x 30-inch deep, FRP gelcoat flat wall bathtub model TSFW-6030, offered in a standard 16-inch (ABF) or 17.25-inch (XAF) apron height. ActivLife package includes a single horizontal bar on the back wall and control wall, and a vertical bar at the entry on the control wall.

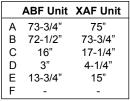
Standards Certification:

The bathtub listed is manufactured in compliance with ANSI Z 124 Standards, and certified through an ongoing, independent quality assurance and testing program.

The factory-applied grab bar package is certified through an independent review program.



TSFW-6030 R / BP2-60 (RH drain / 3-bar package) Model & Package Illustrated



Control End Wall

3-1/2

Alternate

Control Area

Typical Control Area 24" Ra 10-1/4

24" Bar | 38-3/4"

4-1/2"

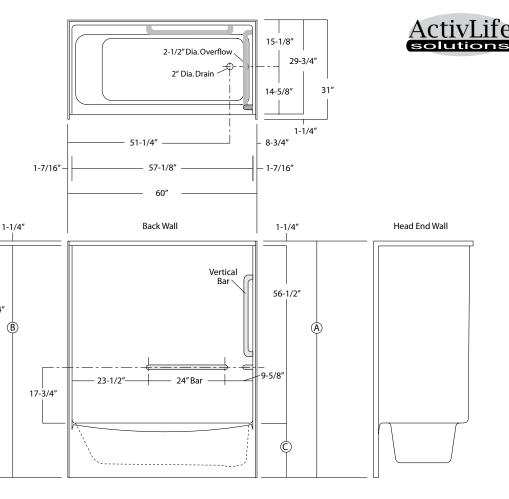
(E)

(D) Drain Clearance

35

NOTE: Bar positioning prohibits the installation of a shower enclosure.





Model ID	Package Code	Description (define configuration referencing drain end)
TSFW-6030 L (ABF or XAF) TSFW-6030 R (ABF or XAF)	/ BP2-60 (left drain) / BP2-60 (right drain)	60" x 30", flat-wall, end drain, tub-shower with 16" (ABF) or 17.25" (XAF) apron, and ActivLife 1.50" dia. stainless steel 3-bar package (single horizontal bars on back wall and control wall, single vertical bar on control wall).

Powder Coated Bar Packages (1.25-inch dia.)

TSFW-6030 L (ABF or XAF) / BP2-60 WHT (left drain) 60" x 30", flat-wall, end dra TSFW-6030 R (ABF or XAF) / BP2-60 WHT (right drain) ActivLife 1.25" dia. white p

60" x 30", flat-wall, end drain, tub-shower with 16" (ABF) or 17.25" (XAF) apron, and ActivLife 1.25" dia. white powder coated, 3-bar package (single horizontal bars on back wall and control wall, single vertical bar on control wall).

TSFW-6030 L (ABF or XAF) / BP2-60 SNK (left drain) TSFW-6030 R (ABF or XAF) / BP2-60 SNK (right drain)

60" x 30", flat-wall, end drain, tub-shower with 16" (ABF) or 17.25" (XAF) apron, and ActivLife 1.25" dia. nickel 3-bar package (single horizontal bars on back wall and control wall, single vertical bar on control wall).

ADD / SHWR ROD-TS Factory installed 1" dia. stainless steel shower curtain rod.

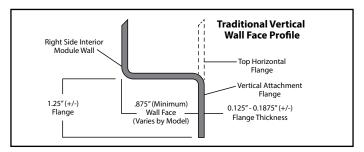






Photo 1: Grab Bars: Factory-installed 1.50-inch diameter, concealed attachment, 18 gauge, #304 brushed stainless steel grab bars. Concealed attachment design provides tamper-resistance and minimizes debris collection areas at contact points, compared to common exposed flange bar designs, without compromising bar attachment integrity. (Reinforced areas include a structural core material encapsulated in FRP composite.)

Photo 2: Grab Bars: Factory-installed 1.25-inch dia. powder coated (in finishes listed above), concealed attachment, 18 gauge, #304 stainless steel grab bars. Concealed attachment design provides tamper-resistance and minimizes debris collection areas at contact points, compared to common exposed flange bar designs, without compromising bar attachment integrity. (Reinforced areas include a structural core material encapsulated in FRP composite.)

Available Factory Installed Packages (model available without any component or reinforcement packages)

Component Packages:

ANS17 package code:
 ADA10 package code:
 ADA10 package code:
 4-bar package with folding or removable RH or LH seat & shower rod, based on ADA-2010

3. 5BAR package code: 5-bar package replicates ANS17 bar configuration (less seat & shower rod)
4. 4BAR package code: 4-bar package replicates ADA10 bar configuration (less seat & shower rod)

5. BP1-60 & BP2-60 package codes: 2-wall, 2-bar or 3-bar packages

Reinforced ONLY Packages:

- 6. FH package code: reinforcement for a single vertical & horizontal bars, based on HUD/FHA-Fair Housing
- 7. 3SM & 3SF package codes: expanded reinforcement packages, (with or without package components)

NOTE: XAF version is required for ADA & ANSI seat height compliance