Oasis Minimal Threshold, Roll-In Shower Compartment With (2010 ADA Compliant) 2-Side Horizontal Bars And Folding Seat Package

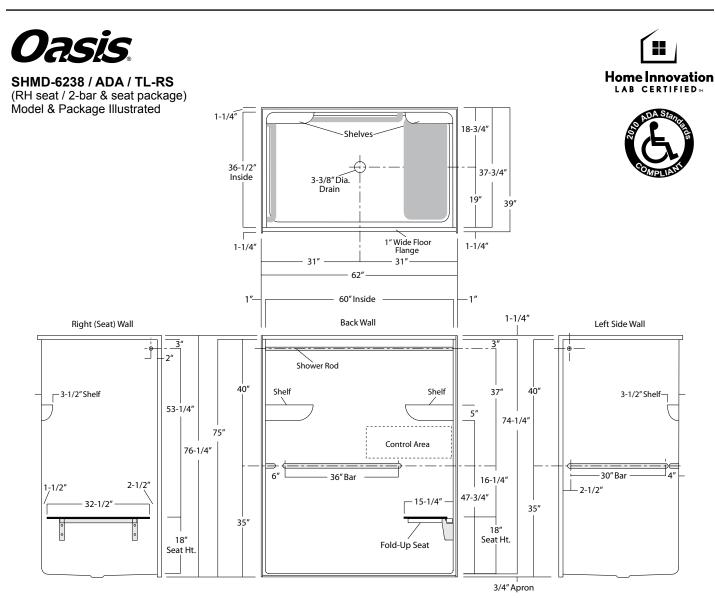


Specification – Oasis one-piece FRP gelcoat shower compartment SHMD-6238, having a 60 x 36-1/2-inch minimum clear interior dimension and $\frac{1}{2}$ -inch high maximum finished threshold with floor attachment flange on lower threshold. A factory-equipped package, in compliance with 2010 ADA Standards for Accessible Design, shall include a horizontal bar across the side wall opposite the seat wall and back wall, and a folding seat.

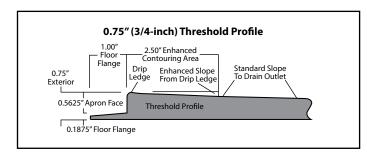
Standards Certification:

The shower compartment listed is manufactured in compliance with ANSI Z124 Standards, and certified through an ongoing, independent quality assurance and testing program.

The factory-applied grab bars and seat package are installed in compliance with 2010 ADA Standards for Accessible Design, and certified through an independent review program.



| Model ID | Package Code | Description (define configuration referencing seat side) |
|------------------------|---|--|
| SHMD-6238 SHMD-6238 | / ADA/TL-RS (right seat) / ADA/TL-LS (left seat) | $60" \times 36.50"$ minimum interior, center drain, minimal threshold shower with a 1.50" diastainless steel 2-bar and seat package (horizontal back & opposite seat wall bars with folding seat). |
| | DELETE / SHWR ROD-SH | Delete shower curtain rod from package. (DOES NOT compromise compliance). |
| Option: | CRT-48/60 | Site installed, white, 150 denier fabric, bottom weighted shower curtain with integrated rings |



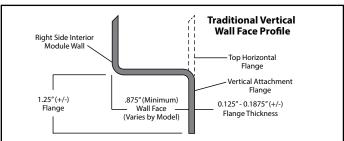










Photo 1: Grab Bars: Factory-installed 1.50-inch diameter, concealed attachment, 18 gauge, #304 brushed stainless steel grab bars. Concealed attachment design provides tamper-resistance and minimizes debris collection areas at contact points, compared to common exposed flange bar designs, without compromising bar attachment integrity. (Reinforced areas include a structural core material encapsulated in FRP composite.)

- Photo 2: Shower Bench Seat: Factory-installed shower bench seat with non-porous, high-pressure laminate upper and lower surfaces, fused to high-density phenolic core. The seat area secures to an 18 gauge, #304 stainless steel framework, and easily pivots upward to store along the wall without supplemental fasteners. Heavy-duty wall (hinge) bracket design eliminates supplemental legs and is formed from 10 gauge, #304 brushed stainless steel. (Reinforced area includes a structural core material encapsulated in FRP composite.)
- Photo 3: Shower Curtain Rod: Factory-installed 1.00-inch diameter, concealed attachment, 18 gauge, stainless steel shower curtain rod with polished finished.
- Photo 4: Shower Curtain: White, 150 denier fabric, bottom weighted shower curtain with integrated rings.

Available Factory Installed Packages (model available without any component or reinforcement packages) Component Packages:

- 1 ANS17 package code: 2-wall, 3-bar package with phenolic folding RH or LH seat & shower rod, based on ANSI-2017 2. ADA/TL package code: 2-wall, 2-bar package with phenolic folding RH or LH seat & shower rod, based on ADA-2010
- 3. ADA-RI package code: 3-wall, 3-bar package and shower rod, based on ADA-2010 & ANSI-2017
- 4. 2BAR & 3BAR package code: 2-wall, 2-bar or 3-bar packages with RH or LH seat reinforcement

Reinforced ONLY Packages:

- 5. FH package code: reinforcement for horizontal bars, based on HUD/FHA-Fair Housing
- 6. TLRF-RS/LS & TLVRF-RS/LS pkg codes: replicating "ADA" & "ANSI" component packages with single seat reinforcement
- 7. TLRF-DS package code: replicating "ADA" & "ANSI" package with dual seat reinforcement
- 8. 3SM & 3SF package codes: expanded reinforcement packages, (with or without package components)