Oasis 48-inch, Ramped Threshold Shower Compartment With ActivLife 2-Bar (2-horizontal) And Folding Seat Package

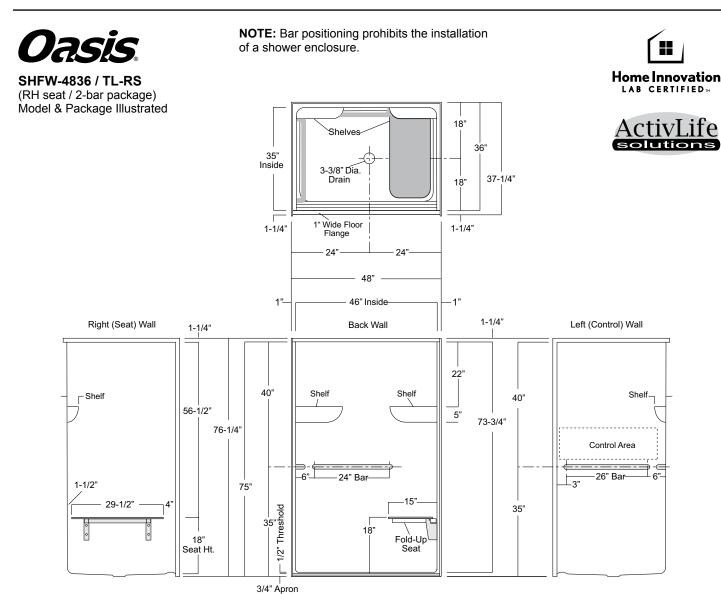


Specification – Oasis one-piece FRP gelcoat shower compartment SHFW-4836, having a 1/2-inch high maximum finished, ramped threshold with floor attachment flange on lower threshold. ActivLife package includes a horizontal bar across the side wall opposite the seat wall and back wall, and a folding seat.

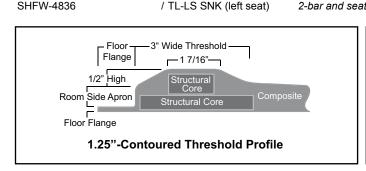
Standards Certification:

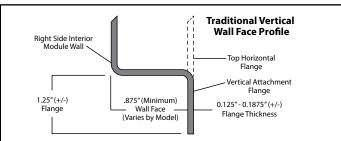
The shower compartment listed is manufactured in compliance with ANSI Z124 Standards, and certified through an ongoing, independent quality assurance and testing program.

The factory-applied grab bar and seat package is certified through an independent review program.



Model ID	Package Code	Description (define configuration referencing seat side)
SHFW-4836 SHFW-4836	/ TL-RS (right seat) / TL-LS (left seat)	48" x 36", center drain, ramped threshold shower with ActivLife 1.50" dia. stainless steel 2-bar and seat package (horizontal back & opposite seat wall bars with folding seat).
Powder Coated Bar Packages (1.25-inch dia.)		
SHFW-4836 SHFW-4836	/ TL-RS WHT (right seat) / TL-LS WHT (left seat)	48" x 36", center drain, ramped threshold shower with ActivLife 1.25" dia. white powder coated 2-bar and seat package (horizontal back & opposite seat wall bars with folding seat).
SHFW-4836 SHFW-4836	/ TL-RS SNK (right seat) / TL-LS SNK (left seat)	48" x 36", center drain, ramped threshold shower with ActivLife 1.25" dia. nickel finish 2-bar and seat package (horizontal back & opposite seat wall bars with folding seat).











- Photo 1: Grab Bars: Factory-installed 1.50-inch diameter, concealed attachment, 18 gauge, #304 brushed stainless steel grab bars. Concealed attachment design provides tamper-resistance and minimizes debris collection areas at contact points, compared to common exposed flange bar designs, without compromising bar attachment integrity. (Reinforced areas include a structural core material encapsulated in FRP composite.)
- Grab Bars: Factory-installed 1.25-inch dia. powder coated (in finishes listed above), concealed attachment, 18 gauge, #304 stainless Photo 2: steel grab bars. Concealed attachment design provides tamper-resistance and minimizes debris collection areas at contact points, compared to common exposed flange bar designs, without compromising bar attachment integrity. (Reinforced areas include a structural core material encapsulated in FRP composite.)
- Shower Bench Seat: Factory-installed shower bench seat with non-porous, high-pressure laminate upper and lower surfaces, fused to Photo 3: high-density phenolic core. The seat area secures to an 18 gauge, #304 stainless steel framework, and easily pivots upward to store along the wall without supplemental fasteners. Heavy-duty wall (hinge) bracket design eliminates supplemental legs and is formed from 10 gauge, #304 brushed stainless steel. (Reinforced area includes a structural core material encapsulated in FRP composite.)

Available Factory Installed Packages (model available without any component or reinforcement packages)

Component Packages:

1 TLV package code: 2-wall, 3-bar package with phenolic folding RH or LH seat 2. TL package code: 2-wall, 2-bar package with phenolic folding RH or LH seat

3. BP2 package code: 2-wall, 3-bar package 4. BP1 package code: 2-wall, 2-bar package

Reinforced ONLY Packages:

- 5. FH package code: reinforcement for horizontal bars, based on HUD/FHA-Fair Housing
- 6. 3SM & 3SF package codes: expanded reinforcement packages, (with or without package components)