## Oasis 60-inch, Open-Top Acrylic Shower Compartment With ActivLife 2-Bar (2-horizontal) Package



**Specification** – Oasis one-piece, 60 x 32-3/4-inch deep, open-top, vacuum formed acrylic shower with center drain, model SHA-6033, offered in a standard 4.5-inch or 6-inch (ABF) dam configuration. ActivLife package includes a horizontal bar across the back wall and across the control wall.

## **Standards Certification:**

The shower compartment listed is manufactured in compliance with ANSI Z124 Standards, and certified through an ongoing, independent quality assurance and testing program.

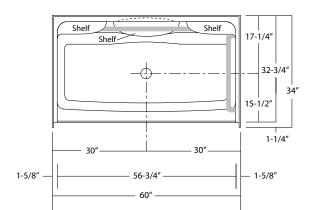
The factory-applied grab bar package is certified through an independent review program.



SHA-6033 / BP1-60-R (RH control / 2-bar package) Model & Package Illustrated

	Std Unit	ABF Unit
Α	76-1/2"	78"
В	75-1/4"	76-3/4"
С	4-1/2"	6"
D	1"	2-1/2"
E	-	-
F	-	-

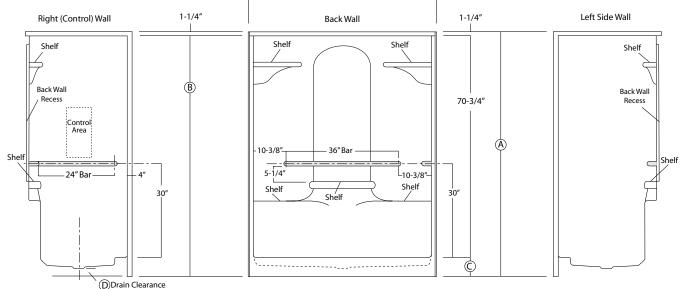
**NOTE:** Positioning of factory attached grab bars allow for installation of a shower enclosure.







Enclosure Size: 56-3/4"w (max) x 70-3/4"h (max)



Model ID	Package Code	Description (define configuration referencing control wall)
SHA-6033 (Std or ABF) SHA-6033 (Std or ABF)	/ BP1-60-R (right wall) / BP1-60-L (left wall)	60" x 32-3/4", open-top acrylic shower with center drain, 4.5" (Std) or 6" (ABF) dam, and ActivLife 1.50" dia. stainless steel 2-bar package (single horizontal back wall bar, single horizontal bar on control wall).
Powder Coated Bar Pack	ages (1.25-inch dia.)	
SHA-6033 (Std or ABF) SHA-6033 (Std or ABF)	/ BP1-60-R WHT (right wall) / BP1-60-L WHT (left wall)	60" x 32-3/4", open-top acrylic shower with center drain, 4.5" (Std) or 6" (ABF) dam, and ActivLife 1.25" dia. white powder coated, 2-bar package (single horizontal back wall bar, single horizontal bar on control wall).
SHA-6033 (Std or ABF) SHA-6033 (Std or ABF)	/ BP1-60-R OFW (right wall) / BP1-60-L OFW (left wall)	60" x 32-3/4", open-top acrylic shower with center drain, 4.5" (Std) or 6" (ABF) dam, and ActivLife 1.25" dia. off-white powder coated 2-bar package (single horizontal back wall bar, single horizontal bar on control wall).
SHA-6033 (Std or ABF) SHA-6033 (Std or ABF)	/ BP1-60-R SNK (right wall) / BP1-60-L SNK (left wall)	60" x 32-3/4", open-top acrylic shower with center drain, 4.5" (Std) or 6" (ABF) dam, and ActivLife 1.25" dia. nickel 2-bar package (single horizontal back wall bar, single horizontal bar on control wall).
	ADD / SHWR ROD-SH	Factory installed 1" dia. stainless steel shower curtain rod.

## Package Notes:

- 1. Model available without listed package.
- 2. For package with vertical bar at entry see ActivLife "BP2-60" package code.

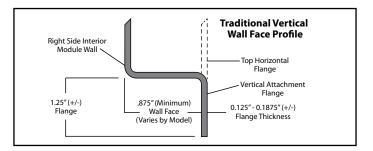






Photo 1: Grab Bars: Factory-installed 1.50-inch diameter, concealed attachment, 18 gauge, #304 brushed stainless steel grab bars. Concealed attachment design provides tamper-resistance and minimizes debris collection areas at contact points, compared to common exposed flange bar designs, without compromising bar attachment integrity. (Reinforced areas include a structural core material encapsulated in FRP composite.)

Photo 2: Grab Bars: Factory-installed 1.25-inch dia. powder coated (in finishes listed above), concealed attachment, 18 gauge, #304 stainless steel grab bars. Concealed attachment design provides tamper-resistance and minimizes debris collection areas at contact points, compared to common exposed flange bar designs, without compromising bar attachment integrity. (Reinforced areas include a structural core material encapsulated in FRP composite.)