Oasis 3-Piece, 48-inch Shower Compartment With ActivLife 3-Bar (2-horizontal / 1-vertical) And Folding Seat Package



SH3P-4832 / TLV-RS

(RH seat / 3-bar package) Model & Package Illustrated

Std Unit ABF Unit

78-1/2"

77-1/4" 6"

3"

24"

76-1/2"

75-1/4"

۷"

1"

22"

A B

С

D

Е

F

Specification – Oasis 3-piece FRP gelcoat shower compartment SH3P-4832, offered in a standard 4-inch or 6-inch (ABF) dam configuration. ActivLife package includes a horizontal bar across the back wall and side wall opposite the seat, a vertical bar on the side wall opposite the seat, and a folding seat.

Standards Certification:

The shower compartment listed is manufactured in compliance with ANSI Z124 Standards, and certified through an ongoing, independent quality assurance and testing program.

The factory-applied grab bar and seat package are certified through an independent review program.

16

16″

1-1/4'

33-1/4'

NOTE: Positioning of factory attached grab bars and seat allow for the installation of a shower enclosure.

Drip Ledae

24'

Upper

Shelves

44-1/2

3-3/8" Dia.

24

Home Innovation



Shelf

Accessory

Ledge

Seam Shelf

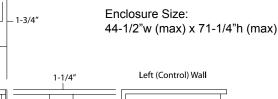
Typical

Area

20″ Bai

Seam

ontrol



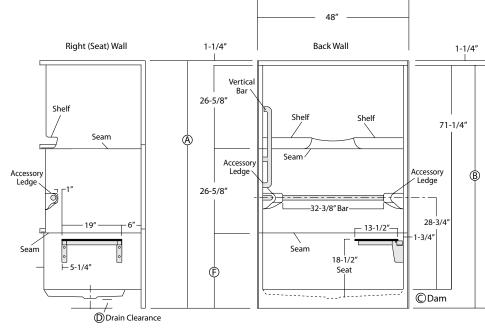
24" Bar

4″

32-3/4"

(std) 34-3/4"

(ABF)



1-3/4"

Dimensions shown are maximum. Due to the nature of the materials involved, actual unit dimensions can vary (tolerances: + / -1/8 inch). Oasis reserves the right to modify or discontinue product and/or associated equipment without prior written or verbal notification or obligation

Model ID Package Code Description (define configuration referencing seat side) SH3P-4832 (Std or ABF) / TLV-RS (right seat) 48" x 32", 3-piece, center drain shower with 4" (std) or 6" (ABF) dam, and ActivLife 1.50" dia. stainless steel 3-bar and seat package (single horizontal back wall bar, single horizontal and vertical bar on side wall opposite seat, and folding seat).

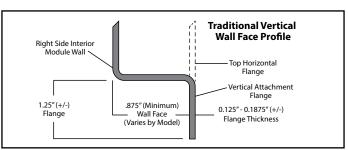
Powder Coated Bar Packages (1.25-inch dia.)


SH3P-4832 (Std or ABF)	/ TLV-RS WHT (right seat)
SH3P-4832 (Std or ABF)	/ TLV-LS WHT (left seat)

48" x 32", 3-piece, center drain shower with 4" (std) or 6" (ABF) dam, and ActivLife 1.25" dia. white powder coated 3-bar and seat package (single horizontal back wall bar, single horizontal and vertical bar on side wall opposite seat, and folding seat).

SH3P-4832 (Std or ABF)/ TLV-RS SNK (right seat)SH3P-4832 (Std or ABF)/ TLV-LS SNK (left seat)

48" x 32", 3-piece, center drain shower with 4" (std) or 6" (ABF) dam, and ActivLife 1.25" dia. nickel finish 3-bar and seat package package (single horizontal back wall bar, single horizontal and vertical bar on side wall opposite seat, and folding seat).





- Photo 1: Grab Bars: Factory-installed 1.50-inch diameter, concealed attachment, 18 gauge, #304 brushed stainless steel grab bars. Concealed attachment design provides tamper-resistance and minimizes debris collection areas at contact points, compared to common exposed flange bar designs, without compromising bar attachment integrity. (Reinforced areas include a structural core material encapsulated in FRP composite.)
- Photo 2: Grab Bars: Factory-installed 1.25-inch dia. powder coated (in finishes listed above), concealed attachment, 18 gauge, #304 stainless steel grab bars. Concealed attachment design provides tamper-resistance and minimizes debris collection areas at contact points, compared to common exposed flange bar designs, without compromising bar attachment integrity. (Reinforced areas include a structural core material encapsulated in FRP composite.)
- Photo 3: Shower Bench Seat: Factory-installed shower bench seat with non-porous, high-pressure laminate upper and lower surfaces, fused to high-density phenolic core. The seat area secures to an 18 gauge, #304 stainless steel framework, and easily pivots upward to store along the wall without supplemental fasteners. Heavy-duty wall (hinge) bracket design eliminates supplemental legs and is formed from 10 gauge, #304 brushed stainless steel. (Reinforced area includes a structural core material encapsulated in FRP composite.)

Available Factory Installed Packages (model available without any component or reinforcement packages)

Component Packages:

1 TLV package code:	2-wall, 3-bar package with phenolic folding RH or LH seat
2. TL package code:	2-wall, 2-bar package with phenolic folding RH or LH seat
BP2 package code:	2-wall, 3-bar package
BP1 package code:	2-wall, 2-bar package
BP3 package code:	3-wall, 3-bar package
BP5 package code:	1-wall, 1-bar package

Reinforced ONLY Packages:

- 7. FH package code: reinforcement for horizontal bars, based on HUD/FHA-Fair Housing
- 8. 3SM & 3SF package codes: expanded reinforcement packages, (with or without package components)